
1. Go to the Department of Public Safety (http://www.azdps.gov/) website.



2. Select Fingerprint Clearance Card.

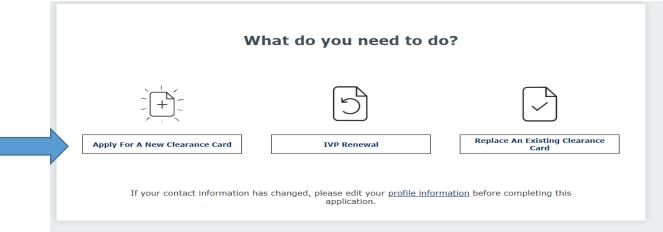


3. What action do you need to take? Then click continue.

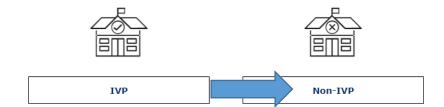


Login to access your AZDPS account.	
Email Address*	
Password*	•
	Forgot Password?
Login	
Don't have an account? <u>It's easy to create one.</u>	
———— OR ————	
Continue as Guest to print a PDF form.	

4. What do you need to do?



5. Do you require an IVP Clearance Card? No.

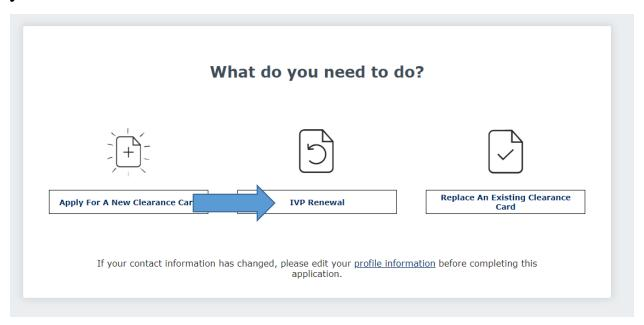


6. Selecting no will download the fingerprint clearance card application and instructions.

Reason for applying

□ Department of Education - Surrogate Parents ARS § 15-763.01
 □ Department of Education - Child Nutrition Programs ARS § 46-321
 □ Department of Education - Attend Vocational Program; Age 22 or Older ARS § 15-782.02
 □ AZ Board of Fingerprinting - Members and Staff ARS § 41-619.52 and ARS § 41-619.53
 □ AZ Charter School Board - Member/Applicant ARS § 15-183(C)(4)
 □ Industrial Hemp License ARS § 3-314
 □ AZ Department of Real Estate - Licensure ARS § 32-2108.01
 ☑ Health and Sciences Student and Clinical Assistant ARS § 15-1881
 □ AZ Game and Fish ARS § 17-215
 □ AZ Schools for the Deaf and Blind - Superintendent ARS § 15-1330

NOTE: If you are renewing your fingerprint clearance card or should you choose to create an account.



Complete the following steps and access your DPS portal for further communication.

FINGERPRINT CLEARANCE CARD APPLICATION (NON-IVP) Privacy Act Statement Reason(s) for Applicant Information Signature Review